Mark schemes

Q1.	C4111204		
(a)	C6H12O6	1	
(b)	carbohydrase	1	
(c)	beaker allow water bath	1	
(d)	so that both solutions could reach 10 °C	1	
(e)	10 / ten (minutes)	1	
(f)	test the mixture with iodine solution every 30 seconds	1	
(g)	35 °C	1	
(h)	enzyme / amylase is denatured or enzyme / amylase stops working allow active site / enzyme has changed shape do not accept enzyme / amylase has died (so) starch is not broken down or starch is still present	1	[9]
Q2. (a)	less blood flows through or less blood flows to the heart (muscle / cells / tissue) less oxygen (reaches the heart muscle) allow less respiration allow less energy released do not accept less energy produced / made / created	1	

(b)	D	1
(c)	В	1
(d)	is more likely to get a blockage (with high cholesterol) or blockage could be biggest ignore has the highest blood cholesterol concentration	1
(e)	4 and 5.6	1
	$\left(\frac{5.6}{4}\right) = 1.4$	
	allow correct division using either 5.3 or 5.8 (for person D)	1
(f)	opens / widens (artery) allow pushes blockage to the side	1
	so (more) blood can flow through allow (more) oxygen(ated blood) can flow through	1
(g)	platelets	1
(h)	Level 2: A judgement, strongly linked and logically supported by a sufficient range of correct reasons, is given.	3-4
	Level 7: Relevant points are made. They are not logically linked. 1–2	1-2
	No relevant content	0
	Indicative content: Advantages:	
	only have to take the tablet once a day	
	only a tablet so easy to take or only a tablet so not painful to take	
	(drugs are effective so) less likely to get a blood clot	
	drugs are cheap so less cost to NHS or drugs are cheap so	

(more) people can afford them

drugs have been used for a long time so must be safe / trusted

Disadvantages:

- patients have to make sure they always have a supply of drugs
- patients could forget to take the drugs (every day)
- patients could still get a blood clot in the first week
- restrictions on lifestyle because patients have to have a blood test every few weeks
- restrictions on lifestyle because patient can't eat certain foods
- patients may get a blood clot if they eat the wrong food
- risks associated with puncturing skin / infection
- patient may have a fear of needles
- higher risk of bleeding / bruising

For Level 2 students must evaluate, including consideration of, the advantage and disadvantage of anti-clotting drugs.

[14]

Q3.

(a) amino acid(s)

ignore monomers

(b) salivary gland

in any order ignore mouth

pancreas

small intestine

allow duodenum / ileum do not accept large intestine ignore intestine unqualified all three correct for 2 marks two correct for 1 mark

2

(c) starch / substrate binds to active site (of enzyme)

ignore starch / substrate fits active site
(of enzyme)

	(because) shape of a <u>ctive site</u> and substrate are complementary					
	allow shape of starch / substrate and					
	a <u>ctive site</u> allow them to fit together					
		1				
	a chemical reaction occurs to produce smaller molecules or					
	bonds between the (starch) molecules are broken to produce smaller molecules					
	allow maltose / sugars for smaller					
	molecules					
		1				
(-I)	and from					
(d)	any two from:time before mixing (starch and amylase) solutions					
	ignore time unqualifiedvolume / 5 cm3 of starch (solution)					
	volume / 1 cm3 of amylase (solution)					
	volume / 1 drop of mixture added to spotting tile					
	volume / 2 drops of iodine (solution)					
	allow amount as an alternative to					
	volume once only					
	do not accept temperature					
		2				
(e)	to allow the solutions to reach the same temperature as the water					
(0)	or					
	to allow both solutions to reach 5 °C					
	allow so the solutions can equilibrate					
	with the temperature of the water					
		1				
(f)	as temperature increases, (amylase / enzyme) activity increases, to					
(1)	35 °C after which activity decreases					
	ignore reference to time					
	ignore rejerence to time	1				
()						
(g)	(iodine is not yellow-brown because) starch is still present or starch has not been broken down					
	allow enzyme for amylase and substrate for starch throughout					
	substrate for starch throughout	1				
		•				
	at 5 °C amylase / starch / molecules have low (kinetic) energy					
		1				
	(therefore) there are fewer (enzyme-substrate) collisions					
	allow fewer enzyme-substrate					
	complexes are formed					
		1				
	at 80 °C the amylase has been denatured					
	do not accept the amylase is killed /					
	has died					

	allow the shape of the amylase / active site changes	4	
		1	
	(so) the starch can no longer fit		
	allow the bonds holding the amylase in its (3D) shape have broken	1	
<i>4</i> . x		•	
(h)	keep temperature constant	1	
	(but) change named factor and test a range of values of named factor		
	named factor e.g. pH or enzyme		
	concentration or substrate		
	concentration or inhibitor concentration		
		1	[17]
Q4.			
ر⊶. (a)	cells grow / divide abnormally / uncontrollably		
	ignore mutation		
		1	
(b)	has spread to other parts / organs of the body or		
	has spread to the liver / lung		
	or has formed a secondary tumour		
	allow tumour has metastasised		
		1	
(c)	Level 3: Relevant points (reasons/causes) are identified, given in		
	detail and logically linked to form a clear account.	5 6	
		5–6	
	Level 2: Relevant points (reasons/causes) are identified, and there		
	are attempts at logical linking. The resulting account is not fully clear.	3-4	
		J .	
	Level 1: Points are identified and stated simply, but their relevance is not clear and there is no attempt at logical linking.		
	not clear and there is no attempt at togical unking.	1-2	
	No relevant content.		
		0	
	Indicative content:		
	Tiredness		
	fewer red blood cells so less haemoglobin so less exyran transported around the body.		
	less oxygen transported around the body		

so less (aerobic) respiration can take place so more anaerobic respiration takes place less energy released for metabolic processes or less energy released so organs cannot function as well lactic acid produced (during anaerobic respiration) causes muscle fatigue *Frequent infections* fewer white blood cells / phagocytes / lymphocytes so fewer antibodies produced or less phagocytosis so fewer pathogens / bacteria / viruses killed Bleeding fewer platelets so blood does not clot as easily For Level 3, reference to all three symptoms must be made. anti-B antibodies in patient / receiver / recipient will bind to type B antigens on person's / donor's red blood cells (so) red blood cells clump together and are wider than capillaries \circ r (so) red blood cells clump together and block capillaries allow (so) red blood cells clump together and capillaries burst

1

1

1

1

1

1

1

(so) cells have reduced supply of oxygen / glucose (so) cells can't respire

> ignore references to energy if no other mark awarded allow antibodies from patient and antigens from donor are matching / complementary shapes for 1 mark

no antigens (on type O red blood cells) (e)

> (so) antibodies cannot bind (to the antigens / red blood cells) allow no clumping (of red blood cells)

(f) hepatitis C infection

(g) no / less bile reaches the small intestine ignore less / no bile produced

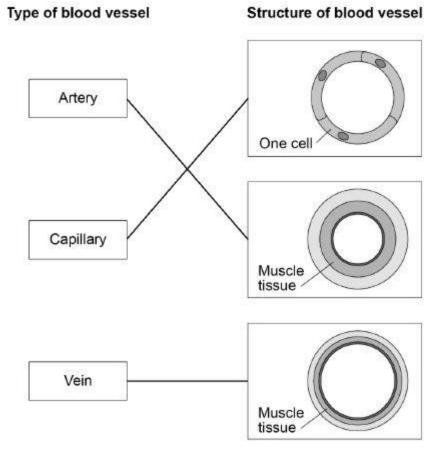
> (so) less / no emulsification of fat allow correct description of

	emulsification		
	do not accept reference to chemical digestion		
		1	
	(so) smaller surface area for lipase to break down fat	1	
	pH of small intestine is not neutralised / alkaline		
	allow pH of small intestine is acid / low	1	
	(so) lipase is not at its optimum pH to break down fat		
	pH (of small intestine) is not suitable for lipase to break down fat		
		1	[19]
0.5			
Q5. (a)	increased (at first)		
		1	
	until 4 minutes or 50 breaths per minute	1	
	(then) stayed constant (from 4 minutes or at 50 breaths per minute)	1	
(b)	175 (beats per minute)	•	
,	, ,	1	
(c)	140 (beats per minute)	1	
(d)	because his rate is lower than the maximum safe rate		
	allow ecf for incorrect values in question (b) and question (c)		
		1	
(e)	Level 3: Relevant points (reasons/causes) are identified, given in detail and logically linked to form a clear account.		
	Level O. Delevent mainta (canada (access) and identified and them	5–6	
	Level 2: Relevant points (reasons/causes) are identified, and there are attempts at logical linking. The resulting account is not fully clear.	3-4	
	Level 1: Points are identified and stated simply, but their relevance is		
	not clear and there is no attempt at logical linking.	1-2	
	No relevant content	0	
	Indicative content	U	

Q6.

(a)

•	heart rate increased to increase blood flowing to muscles / lungs to provide more oxygen (to muscles) to provide more glucose (to muscles) to remove carbon dioxide more quickly (from the muscles / blood) to remove lactic acid more quickly (from the muscles)	
•	breathing rate increased supplies more oxygen / air to lungs so more oxygen to blood more carbon dioxide removed	
•	more oxygen to muscles needed for (increased) respiration release / provide energy remarks muscle contraction anaerobic respiration occurs	
	 due to lack of oxygen which causes a build-up of lactic acid oxygen debt muscle fatigue / pain 	
	ach Level 3, there must be reference to heart rate, breathing and respiration	12]
		.14]
all lin	es correct = 2 marks	
1 or 2	2 lines correct = 1 mark	



additional line from a box on the left negates the credit for that box

(b) any one from:

• thick(er) (muscle) walls / tissue (1)

to push blood (all) around the body (1)

allow to withstand high (blood) pressure
do not accept to pump blood (all)
around the body

or

• thick(er) elastic walls / tissue (1)

to maintain / withstand high (blood) pressure or to retain / regain shape (1)

or

narrow lumen (1)to maintain high (blood) pressure (1)

(c) (A) – white (blood) cell(s)

2

	allow any named white (blood) cell(s)	1
	(B) – platelet(s)	1
(d)	(no nucleus) more space for haemoglobin / oxygen allow to carry more oxygen	1
	(has haemoglobin) to bind / carry oxygen ignore carries carbon dioxide	1
(e)	plasma	1
(f)	platelets	1
(g)	any one from:	
	 (continued) bleeding allow described allow blood does not clot (at cuts) 	
	(more) bruising allow ecf from answer to question (f)	1 [1]
Q7. (a)	movement / spreading out of molecules / particles allow movement / spreading out of (named) substances / chemicals / gases / liquids ignore reference to membranes / cells	1
	from (an area of) high(er) concentration to (an area of) low(er) concentration allow down / with the concentration gradient ignore along / across the concentration gradient do not accept movement from / to a concentration gradient	1
(b)	increased carbon dioxide concentration in the air	1
	increased number of stomata that are open	

		•		
(c)	Level 3: Relevant points (reasons / causes) are identified, given in detail and logically linked to form a clear account.	5-6		
	Level 2: Relevant points (reasons / causes) are identified, and there are attempts at logical linking. The resulting account is not fully clear.	3-4		
	Loyal 1. Dainte are identified and stated simply but their relevance is			
	Level 1: Points are identified and stated simply, but their relevance is not clear and there is no attempt at logical linking.	1-2		
	No valaviant asistent			
	No relevant content	0		
	Indicative content			
	(many) alveoli			
	 provide a large(r) surface area (: volume) 			
	capillaries are thin			
	or alveoli / capillary walls are thin or one cell thick			
	or capillaries are close to the alveoli			
	 which provides short diffusion path (for oxygen / carbon 			
	dioxide)			
	 breathing (mechanism) moves air in and out or lungs are 			
	ventilated			
	to bring in (fresh) oxygen			
	to remove carbon dioxide			
	 to maintain a concentration / diffusion gradient 			
	large capillary network (around alveoli) or good blood supply			
	 to remove oxygen(ated blood) quickly 			
	to bring carbon dioxide to the lungs quickly			
	 to maintain a concentration / diffusion gradient 			
(-1)	Ormania			
(d)	Osmosis			
	allow diffusion	1		
		'		
(e)	active transport			
		1		
	(because) energy is needed			
		1		
	(to move nitrate ions) from a low(er) concentration (in the soil) to a			
	high(er) concentration (in the root / cell)			
	allow (to move nitrate ions) against / up			
	the concentration gradient			
	allow (because) there is a lower			
	concentration (of nitrate ions) in the soil			
	or (because) there is a higher			
	concentration (of nitrate ions) in the root			

			/ cell		
			ignore reference to amount / number of nitrate ions		
			ignore along / across the concentration gradient		
			do not accept if reference to molecules / atoms moving		
			, atoms moving	1	[7] / [
					[14]
Q8	}				
Q.	(a)	fatty acids		1	
		glycerol			
		gryooror		1	
	(b)	enzyme bin	nds to the substrate because they are complementary (shapes) allow enzyme joins to the substrate		
			because they fit together exactly allow enzyme joins to the substrate		
			because the substrate fits the active site ignore reference to specificity do not		
			accept same shape	4	
				1	
		(so) substr	ate is broken down (into products)		
			allow (so) substrate splits (into products)		
			ignore products are formed, unqualified	1	
				1	
		(so) produc	cts are released or enzyme is not changed		
			allow enzyme is not used up allow reference to activation energy for		
			either marking point 2 or marking point		
			' 3	1	
	(c)	each a <u>ctive</u> molecule)	site has a specific shape (so only fits one type of lipid		
			allow each a <u>ctive sit</u> e is a different shape		
			do not accept reference to the substrate having an active site		
			substrate having an active site	1	
	(d)	add Benedi	ict's (solution / reagent to the liquid)		
				1	
		boil / heat			
			allow any temperature of 65 °C or		

	above	1
	(if glucose is present the blue) colour changes to yellow / green / orange / brown / (brick) red	1
(e)	add iodine solution / reagent (to the liquid) allow add a drop of iodine ignore iodine unqualified	1
	(if starch is present) it changes colour to blue / black (from yellow / orange / brown)	1
(f)	glucose from photosynthesis do not accept starch made in photosynthesis	1
	(excess) glucose converted to starch allow (excess) glucose is stored as starch	1
(g)	starch (stores) have been converted to glucose ignore reference to residual glucose from previous photosynthesis	1
	(so the glucose can be) used for respiration / (named) metabolic reactions or (so the glucose can be) used to release energy do not accept idea of energy being produced / created / made	1
	(because) there is no light to make (new / more) glucose by photosynthesis	1
(h)	 any one from: test roots / stems of plants (in the light and dark) do not accept reference to changing the independent variable allow test other parts of the plants test other species of plant 	
	 allow test other types of plant measure the concentrations of glucose and starch ignore mass / amount vary the time in the dark / light test variegated leaves allow any other valid extension ignore 	

repeats Q9. (a) any twofrom: ignore genetic factors BMI / morphology / obesity level allow mass / weight and height smoking habits diet allow previous drinking habits medication allow medical conditions allow drug use family history of liver disease fitness levels allow level of exercise ethnicity allow race area of UK they live in 2 (b) 2.55 - 1.60 (= 0.95)*allow 1.60 − 2.55 (= −0.95)* allow value for with meals in range 1.60 to 1.65 (for 1.60) 1 $(\frac{0.95}{2.55} \times 100 =)$ 37 (.2549019608...) (%) allow answer correctly calculated from values in ranges 1.60 to 1.65 and 2.50 to 2.60 *allow - 37(.2549019608...)(%)* 1 (c) $12 \times 2 \times 7 = 168$ (g/week) 1 1.8 allow in range 1.8-1.9 allow correct reading from a calculation that omits the 2 or the 7

[17]

1

(d) any twofrom:

do not accept if a unit is given

supporting data allow risk for RR throughout allow data in terms of number of glasses of wine allow increasing alcohol consumption increases the RR at an increasing rate consuming less than 50 g/week of alcohol with meals does not increase the RR allow any value between 35 and 60 g/ week even (small amounts of alcohol at) 25 g / week increases the RR if not with meals 2 (e) any twofrom: large number in survey long term / 15 year survey allow 800 000 in survey if neither mark awarded allow large study well controlled allow many controls any one from: (f) people underestimate / overestimate alcohol consumption allow people lie about alcohol consumption or people lie about other named control variables people may change (lifestyle / drinking) habits over time some people may drink all their weekly alcohol at once ignore survey only tested women 1 Level 2: Scientifically relevant facts, events or processes are identified and (g) given in detail to form an accurate account. 3-4 Level 1: Facts, events or processes are identified and simply stated but their relevance is not clear. 1-2 No relevant content 0 Indicative content Responses may refer to either total or partial liver failure no bile made (in the liver)

consuming alcohol increases the RR (with / without meals) and

		0000	fats / lipids are not emulsified surface area of fats / lipids not increased pH of small intestine will not be alkaline / neutralised enzymes (in small intestine) will not work effectively or (named) food not digested / absorbed so may lose weight		
		• lact	tic acid not broken down / oxidised accumulation of lactic acid in blood / body lactic acid is toxic or body will be poisoned oxygen debt higher / prolonged so muscle pain / fatigue		
		• pro	teins / amino acids will not be broken down (in liver) (amino acids) not deaminated amino acids not made into urea or will not form ammonia (however) any ammonia formed is toxic so accumulation of amino acids in blood / body		
		0	er does not break down / remove other toxins (like alcohol) toxins accumulate in blood / body body will be poisoned so pain or jaundice or swollen liver or portal pertension occurs		
		0	cogen stores will not be formed cannot control blood glucose so hyperglycaemia / hypoglycaemia / diabetes / coma y occur		[15]
	_				
QΙ	O. (a)	rice		1	
	(b)	25 (%)	allow an answer between 23 and 27 (%) ignore ¼ / 0.25		
			ignore 74 7 0.23	1	
	(c)	(beans) co	ontain all (four) food groups allow converse for chicken allow chicken contains no / less carbohydrate or beans contain carbohydrate allow beans contain more nutrients ignore references to water / fat / protein	1	
	(d)	amylase			
	(5)	Dama di at	a vaa dant	1	
	(e)	Benedict'	s reagent	1	

	(f)	(brick) red / green / yellow / orange / brown	1	
	(g)	С	1	
	(h)	small intestine allow ileum ignore intestine unqualified do not accept large intestine / duodenum	1	
	(i)	active transport	1	
		osmosis	1	[10]
Q1	1. (a)	circulatory / circulation (system) allow cardiovascular (system) ignore blood (system) ignore cardiorespiratory system	1	
	(b)	any valve ringed		
		allow more than one valve separately ringed	1	
	(c)	prevent backflow (of blood) allow correct description of backflow or ensure one-way flow allow maintains (correct) direction of	•	
		blood	1	
	(d)	vein allow correctly named veins	1	
	(e)	any twofrom:		

(referring to mechanical valves) long lasting or durable or does not break / tear does not wear out allow reliable allow less likely to need a replacement (after 5 years) ignore no need for a replacement do not need to go into hospital / surgery again no ethical issues (surrounding use of living / animal tissue) no risk of rejection no need for anti-rejection / immunosuppressant drugs no risk of transmission of disease 2 no need to take anti-clotting medication (f) allow can't hear a pig valve allow can get a better fit with a pig valve allow less leaky with a pig valve allow less likely to get a heart attack / ignore will not get blood clots (around the valve) 1 (g) an additional line from a medical condition negates the mark 2 [9] Q12. (a) Level 2: Relevant points (reasons/causes) are identified, given in detail and logically linked to form a clear account. 3-4 Level 1: Relevant points (reasons/causes) are identified, and there are attempts at logical linking. The resulting account is not fully clear. 1-2 No relevant content 0

Indicative content:

- backflow can occur or some blood flows backwards
- less blood leaves the heart or less blood is pumped around the body or some blood stays in the heart (instead of being pumped out) or reduced blood pressure or reduced flow rate
- less oxygen supplied to muscles / cells
- (so) less aerobic respiration
- (so) less energy released
- (so) less (efficient) muscle contraction
- anaerobic respiration takes place
- less (efficient) removal of lactic acid or lactic acid builds up or
- oxygen debt occurs
- (lactic acid building up) causes muscle fatigue less (efficient) removal of carbon dioxide (from blood)

a level 2 response should refer to both respiration and the effects on exercise

(b)

ignore raw numbers from the table

(deaths mechanical valve =) 6% / 6.31136% allow correctly rounded value

(deaths biological valve =) 10% / 10.14823% allow correctly rounded value

(therefore a) higher proportion / percentage of patients die with biological valve

01

patients are more likely to die with biological valve do not accept more patients die with a biological valve

allow 2 marks for ratio mechanical : biological = 1:1.6 or 1:1.7 or correctly calculated value

allow 3 marks for deaths with biological valves = 4% / 3.83687% higher or correctly rounded value or patients are 1.6 / 1.7 times more likely to die with biological valves if no other marks awarded, allow for 1 mark chance of death after a valve replacement is 8% / 7.77247% or correctly rounded value

(c) platelets

1

1

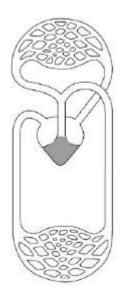
allow thrombocytes	1
(d) Level 3: A judgement, strongly linked and logically supported by a sufficient range of correct reasons, is given.	5-6
Level 2: Some logically linked reasons are given. There may also be a simple judgement.	3-4
Level 1: Relevant points are made. They are not logically linked.	1-2
No relevant content	0
Indicative	
 longer lasting or more durable or don't wear out as easily or mechesically longered replacing (within 6 years) blood clots (on the brain) are more likely (after surgery) patient has to take anti-clotting medication (for the rest of their lives) if medication not taken (correctly), clots can lead to blood clots on brain / heart attack medication can lead to excessive bleeding (after injury) some patients say they can hear the valves opening and closing survival rate at 5 years is slightly higher for mechanical valve lower percentage of deaths due to heart-related problems 	
 biological valves no additional medication required ethical issues surrounding use of animal tissue valve may harden more likely to need further operation or another new valve more likely to be rejected more likely to need (immuno-suppressant) medication 	
both valves • • both are readily available little wait time a level 2 response should contain comparisons of both valves some reference to own knowledge and	[14]
O13.	[1-7]

(a)

(a) blood is pumped to the lungs by one / right side of the heart and blood is pumped to the body by the other / left side of the heart allow blood enters the heart twice for

every (one) circuit around the body

(b) ventricle correctly identified as any part of grey area below:



c) oxygenated and deoxygenated blood mixes allow some deoxygenated blood is sent to the body / tissues / cells

1

1

(so) less oxygen reaches the body / tissues / cells allow named tissues / organs

1

1

(d) concentration gradient (of oxygen) is shallow(er) / less steep

1

(therefore) less oxygen diffuses into blood / cells / gills

allow idea that concentration gradient is negative (i.e. out of axolotl) (1) so oxygen diffuses out of axolotl's blood / cells / gills (1)

(so) less (aerobic) respiration occurs so less energy is released / available

or

(so more) anaerobic respiration occurs so less energy is released / available

do not accept no respiration occurs do not accept energy production

(so) less metabolism

ignore reduced living processes unqualified allow reduction of building larger molecules or movement / muscle

contraction or keeping warm or urea formation or chemical reactions (so when) anaerobic respiration occurs, lactic acid is produced (and is toxic) 1 (e) stem (cells) do not accept embryonic stem cell 1 (f) any one from: paralysis diabetes allow other examples such as Parkinson's / heart disease / stroke / cystic fibrosis / cancer / burns do not accept infectious diseases 1 any one from: (g) easy to breed allow reproduce quickly easy / cheap to keep / rear (as are small) don't take up much space allow reference to not being dangerous (to the scientist) allow they are not endangered allow removal of gill will not kill the axolotl 1 (h) any one from: it's not a mammal or it is an amphibian regeneration in gills may be different to that in other organs metabolism / body processes are too different to humans allow humans do not have gills allow it's an endangered species or species need to be protected from extinction ignore reference to genetic differences or ethics 1 [12] 014. (a) any one from: (chemical which) catalyses / speeds up reactions in living organisms allow biological catalyst allow reduces activation energy (of reactions) in living organisms

(chemical which) catalyses / speeds up biological reactions

	idea of specificity	
	or (is a) protein	
	allow made of amino acids	1
(b)	salivary gland	
	ignore mouth	
	ignore liver	1
	small intestine	
	allow duodenum / ileum	
	ignore intestine unqualified	
	do not accept large intestine	1
(c)	reduced / no enzyme production / release (from pancreas)	
(0)	allow named example of enzymes	
	ignore reference to hormones	1
	food is not business down fully. I food is not discosted fully.	
	food is not broken down fully or food is not digested fully allow no food is broken down / digested	
	allow example	
		1
	plus any one of the following routes for max 2 marks: mark as pairs	
	less glucose / sugar absorbed or less glucose / sugar passes into the blood(stream)	1
		1
	(so) less glucose available for respiration so more (body / stored) fat used up in metabolism / respiration	1
	or fewer amino acids absorbed or fewer amino acids pass into the blood(stream) (1)	,
	(so) fewer amino acids are available for making new protein for repair	
	/ replacement (1) or	
	fewer fatty acids absorbed or fewer fatty acids pass into the blood(stream) (1)	
	ignore glycerol	
	(so) fewer fatty acids available so less fat is stored in the body (1) ignore glycerol	
	or	

	chemotherapy / radiotherapy causes nausea / loss of appetite (1)	
	(so) less intake of food (1)	
(d)	(cancer) cells cannot divide	
	or (cancer) cells are destroyed / killed do not accept reference to the drug killing (cancer) cells	1
	(so) tumour doesn't grow / get bigger or tumour less likely to spread or tumour less likely to form secondary tumours allow cancer cells less likely to spread / metastasise	1
	(because) enzymes A and B are not working / active / effective / present	
	or (because) enzymes A and B are inhibited allow reference to both enzymes ignore enzymes unqualified	1
(e)	(functional) enzyme B would still be made / present allow enzyme B is not inhibited	1
	(therefore cancer) cells would still divide uncontrollably	
	or (therefore cancer) cells would not be destroyed	
	or (therefore) the tumour will (continue to) grow / get bigger / spread _{Or} the tumour will form secondary tumours	1
(f)		
	ignore to make it more valid unqualified	
	any twofrom:to avoid the patients thinking they feel better with the drug	
	or	
	to take into account a psychological effect ignore to provide an independent as a control comparison	
	to avoid bias(ed results)	2
(g)	testing on volunteers with the disease	1
(h)	monoclonal antibody is attached to radioactive substance / toxin / drug / chemical	

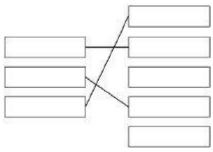
			1	
		monoclonal antibody will (only) attach to / target (antigen on) cancer cells / tumour		
		(so) radioactive substance / toxin / drug / chemical will (bind to cancer cells and) stop them growing / dividing allow radioactive substance / toxin / drug / chemical will kill / destroy the cancer cells OR monoclonal antibody interrupts the cell cycle or monoclonal antibody aids immune response (1) monoclonal antibody will (only) target cancer cells / tumour (1) (so) action of monoclonal antibody stops cancer cells growing / dividing or (so) action of monoclonal antibodies helps immune system kill / destroy	1	
		cancer cells (1)		
			1	[19]
Q15	- D.			
•	(a)	(A) stomach	1	
		(B) small intestine		
		allow ileum ignore intestine unqualified	1	
		(C) liver	1	
	(b)	soluble	1	
		catalyse	'	
			1	
		denatured	1	
		this order only	•	
	(c)	amino acids	1	
	(d)	any one from: • for growth		
		allow for enzymes / hormones / antibodiesfor repair / replacement (of cells / tissues / organs)		

allow to strengthen bones ignore for energy

1 (e) stomach 1 (f) Level 2: Scientifically relevant facts, events or processes are identified and given in detail to form an accurate account. 3-4 Level 1: Facts, events or processes are identified and simply stated but their relevance is not clear. 1-2 No relevant content 0 Indicative content grinding up the food add Biuret reagent (allow CuSO4 and NaOH) to food (sample) protein turns solution (from blue) to purple / lilac wear goggles to protect eyes clean up spills immediately Biuret / NaOH is an irritant / corrosive / poisonous for level 2 a reference to Biuret, a positive result and reason for a safety precaution is required fat (g) 1 (h) type 2 diabetes [15]

Q16.

(a)



additional line from a blood component negates the mark for that component

(b) C

(c) (vessel) B

thick walls or thick muscle / elastic tissue do not accept ref to 'cell walls'

1

or lumen is small / narrow allow description of 'lumen'

1

(d) 95

1

(e) (because coronary) arteries / they are narrower allow (because the coronary) arteries are blocked / clogged (with fat)

1

(f) $250 \times 60 = 15000$

or 15 000

allow 0.25×60

1

15

allow answer to marking point 1
1000

an incorrect conversion to dm3 in calculation does not negate marking point 1

1

an answer of 15 scores 2 marks

- (g) any twofrom:
 - no need to stay as long in hospital (after procedure) or can go home sooner / same day

allow only need to stay 2–3 hours in hospital (after procedure) allow less scarring allow less chance of infection allow only a small cut needed

- not as / less invasive or no need for a major operation or no need for general anaesthetic
- shorter recovery time or can get back to normal lifestyle quicker or less time needed off work

allow only 7 days recovery

• lower risk of a heart attack (during procedure)

ignore reference to cost ignore idea that it takes less time overall

(h) lower chance of failure (within one year) allow only a 5% chance of failure 1 only need one operation to treat multiple blockages or can treat multiple blockages at one time ignore ref to anaesthetic or CABG being a long-term treatment 1 [14] Q17. (for calcium) (a) $\times 1000 = 826.446281 (cm^3)$ allow any correct rounding to minimum *3 significant figures* allow alternative route with correct rounding 1 (for vitamin B-12) $\frac{500}{4.5}$ × 2.4 = 266.67 (cm³) allow alternative route with correct rounding 1 560 / 559.8 / 559.78 / 559 (cm3) allow only correct answer based on values given for vitamin B-12 and calcium 1 an answer of 560 / 559.8 / 559.78 / 559 (cm3) scores 3 marks an incorrect answer for one step does not prevent allocation of marks for *subsequent steps* (b) Level 2: Scientifically relevant facts, events or processes are identified and given in detail to form an accurate account. 4-6 Level 1: Facts, events or processes are identified and simply stated but their relevance is not clear. 1-3 No relevant content 0 Indicative content

- Biuret reagent (allow CuSO4 and NaOH) tests for protein
- add Biuret reagent to milk
- solution will turn (from blue) to lilac if positive
- iodine solution tests for starch (ignore iodine unqualified)
- add iodine solution to milk
- solution will turn (from orange / brown) to blue / black if positive
- Benedict's reagent tests for sugars
- add Benedict's reagent to milk and boil / heat (allow any temperature above 60 °C) solution will turn (from blue) to (brick) red / brown / orange / yellow / green if positive

for level 2, reference to all three food tests is required

(c) lipase breaks down fat into fatty acids (and glycerol)

do not accept if 'glycerol' is contradicted

(and) fatty acids lower the pH

(and when) fatty acids cause the pH to be below 10 (the indicator becomes colourless)

(d) observation of colour change is subjective / based on opinion

ignore human error unqualified ignore experimental error or examples of this

(e) bile emulsifies fats

allow a correct description of emulsification (i.e. breaks fat from large droplets into smaller droplets) do not accept a description of chemical breakdown

creates a larger surface area (of fat)

(so) lipase can break down fat (to produce fatty acids) more quickly / effectively

allow fatty acids produced by action of lipase more quickly

[16]

1

1

1

1

1

1

Q18.

(a) (A) bronchus

allow bronchi allow bronchiole

1

(B) trachea

allow windpipe

1

(C) alveolus

allow alveoli ignore air sac

1

(b) circulatory system

1

(c) Q

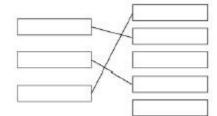
1

(d) guard cell

1

(e) a group of cells with a similar structure / function

1



(f)

1 mark for each correct line extra line from a tissue negates the mark for that tissue

[10]

Q19.

(a) vena cava

1

3

(b) $0.5 \,\mathrm{mm} = 0.05 \,\mathrm{cm}$

1

time =
$$\frac{10.00 - 0.05}{0.4}$$
allow alternative correct substitution

1

24.875

1

25 (s)

an answer of 25 (s) scores 4 marks allow 24 for 3 marks (no conversion of mm to cm) allow 23.8 / 23.75 for 2 marks (no conversion of mm to cm and incorrect sf)

1

1

1

1

1

(c) (blood) travels through (the) pulmonary vein
(blood) enters left atrium
(blood) enters (the) left ventricle
(blood) leaves the heart via / through (the) aorta

allow blood travels through arterioles allow blood (travels round the body and) reaches the cells / tissues via / in capillaries ignore ref to valves / systole / diastole throughout

(d) Level 3 (5-6 marks):

Relevant points (reasons / causes) are identified, given in detail and logically linked to form a clear account.

Level 2 (3-4 marks):

Relevant points (reasons/causes) are identified, and there are attempts at logical linking. The resulting account is not fully clear.

Level 1 (1-2 marks):

Points are identified and stated simply, but their relevance is not clear and there is no attempt at logical linking.

No relevant content (0 marks)

Indicative content

S = structural F = functional

- (S) both have a large surface area
- (S) villi have many microvilli (S) alveolar walls are not flat / are folded
- (F) to maximise diffusion (of gases) / absorption of (food) molecules
 - (S) both have many capillaries / good blood supply / capillaries near
- the surface
- (F) to maintain concentration / diffusion gradient
 - (S) both have thin walls / walls that are one cell thick / one cell thick
- surface
- (F) to provide a short diffusion distance (for molecules to travel)
 - (S) villi have many mitochondria
- (F) to provide energy for active transport (of food molecules)
- (S) cells of the villi have microvilli / more projections

place

[15] Q20. (a) salivary glands and pancreas 1 (b) starch / substrate fits into active site (of enzyme) 1 shape of active site is unique / complementary to substrate allow converse substrate is specific to active site / enzyme allow enzyme has a high specificity for substrate 1 bonds (within starch / substrate between sugar molecules) are broken 1 converted to new carbohydrates / glycogen / named organic compound (c) (e.g. protein / fat) 1 (d) to allow (the starch and amylase / solutions) to equilibrate (to the temperature of the water bath) to get the starch and amylase / solutions to the same temperature / 20 °C to get the starch and amylase / solutions to the (same) temperature of the water bath 1 40°C (e) all wells contain a symbol and must contain at least two crossed (*) wells at the end allow final three wells crossed (x) 60°C all wells contain a symbol and must have fewer crossed (*) wells at the end than at 40 °C

(F) to further increase the surface area / increase the number of proteins in the membrane / to allow more active transport to take

for either mp do not allow a crossed well followed

1

allow all wells ticked (✓)

by a ticked well

(f)	more accurate allow (so) closer to (the) true value	1	
	(because) it is a quantitative measure allow (it's) an actual value as opposed to an opinion		
	or less / not subjective allow colour is only qualitative	1	
(g)	0.07 (%)	1	
(h)	starch is broken down less quickly (at 20°C) allow converse	1	
	because, at 20°C, substrates / enzymes / molecules have less (kinetic) energy	1	
(i)	1.08 (arbitrary units)	1	
	at 80°C, enzyme / amylase has denatured allow description of denaturation do not allow enzyme is killed	1	
	so starch is not broken down (at all) allow the concentration of starch is still 0.5%	1	[16]
Q21. (a)) ventricle	1	
(b)) lungs	1	
(c)	valve circled on heart	1	
(d)) no fatty deposit	1	
	healthy artery is wider / bigger hole / has more blood flow	1	
(e)) statins	1	
	stent		

		ı	
(f)	any two from: • smoking • high-fat diet • lack of exercise allow: • overweight / obese • having high blood pressure • having high cholesterol	2	
(g)	8 (%)	1	
(h)	more males have coronary heart disease than females	1	[11]
Q22. (a)	to show the experiment was more repeatable	1	
(b)	(circle) 0.0 at 20 °C	1	
(c)	ignored it / did not use it ignore repeated it	1	
(d)	increases the rate of reaction up to 30 °C	1	
(e)	60 °C	1	
(f)	do the experiment at 30 °C, 35 °C and 40 °C	1	
(g)	Level 2 (3–4 marks): A detailed and coherent plan covering all the major steps is provided. The method is set out logically taking into account control variable and appropriate measurements. The plan could be repeated by another person to determine the effect of pH on breakdown of starch by amylase. Level 1 (1–2 marks): Simple statements relating to relevant apparatus or steps are made but they may not be in a logical order. The plan would not allow another person to determine the effect of pH on breakdown of starch by amylase. O marks:		

No relevant content.

Indicative content

- range of at least 3 pH values / use of buffer solutions
- control variables / keep amount or concentration of starch and
- amylase the same
- keep temperature the same using water bath / electric heater
- use iodine test to make qualitative observations
- observe colour changes at different temperatures do repeats at each pH

[10] Q23. 300 (a) 1 (b) suitable scale on y-axis 1 label y-axis 1 4 bars drawn correctly allow #mark for 3 correct bars 2 (c) increases from 50 to 500 1 then decreases from 500 to 0 1 (d) carbohydrates broken down / digested into sugars 1 broken down by carbohydrase or amylase 1 (e) absorption of glucose 1 into blood 1 by active transport allow diffusion [12]

Q24.

Level 3 (5–6 marks):

A detailed and coherent explanation is provided with most of the relevant content, which demonstrates a comprehensive understanding of the human

circulatory system . The response makes logical links between content points. Level 2 (3–4 marks):

The response is mostly relevant and with some logical explanation. Gives a broad understanding of the human circulatory system. The response makes some logical links between the content points.

Level 1 (1–2 marks):

Simple descriptions are made of the roles of some of the following: heart function, gas exchange, named blood vessels, named blood cells. The response demonstrates limited logical linking of points.

0 marks:

No relevant content.

Indicative content

- dual / double circulatory system which means that it has higher blood
- pressure and a greater flow of blood to the tissues heart made of specialised (cardiac) muscle cells which have long protein filaments that can slide past each other to shorten the cell to bring about contraction for pumping blood heart pumps blood to lungs in pulmonary artery so that
- oxygen can diffuse into blood from air in alveoli blood returns to heart via
- pulmonary vein where muscles pump blood to the body via aorta oxygen
- carried by specialised cells / RBCs which contain haemoglobin to bind oxygen and have no nucleus so there is more space available to carry oxygen arteries carry oxygenated blood to tissues where capillaries deliver oxygen to cells for respiration and energy release thin walls allow for easy diffusion to cells large surface area of capillaries to maximise exchange
- waste products removed eg CO2 diffuse from cells into the blood plasma
- blood goes back to the heart in veins which have valves to prevent
- backtlow
- cardiac output can vary according to demand / is affected by adrenaline

•

accept annotated diagrams

[6]

1

1

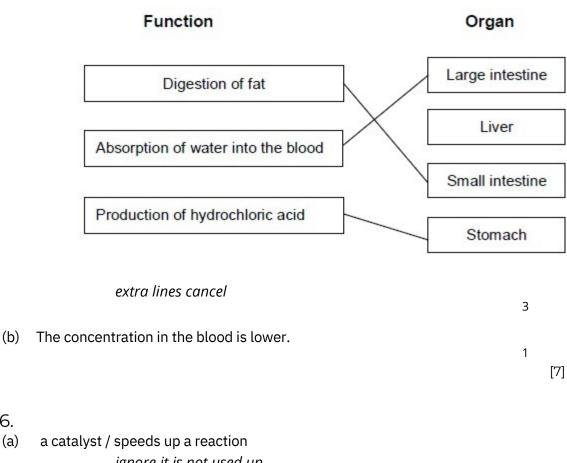
Q25.

(a) (i) large intestine = E

small intestine = D

stomach = B

(ii)



Q26.

(a) ignore it is not used up

> it is a protein or it is specific / described or it has an active site allow it only acts on one molecule

(b) cytoplasm

(c) Advantage:

any one from:

- heat would denature proteins in milk
- heat alters texture or flavour of milk
- catalase / enzyme is specific or only affects hydrogen peroxide
- less energy / fuel / lower temperature used so less expensive or less pollution

Disadvantage:

any one from:

(some pathogens may survive) causing illness catalase / enzyme left in milk or may cause allergies or may alter taste

[5]

1

1

1

1

Q27.				
(a)	(i)	any one from: glucose oxygen oarbon dioxide urea		
		water		
		allow hormones allow named example of a product of digestion		
		anow named example of a produce of algestion	1	
	(ii)	(cardiac) muscle		
	(11)	allow muscular		
			1	
(b)	(i)	В	1	
			1	
	(ii)	Datrium / atria		
		ignore references to left or right	1	
		E ventricle(s)		
		ignore references to left or right		
			1	
(c)	(i)	a vein	1	
	(**)		'	
	(ii)	an artery	1	
	(iii)	keeps artery open / wider		
	()	allow ecf from part cii		
			1	
		(so) blood / oxygen can pass through (to the heart muscle)	4	
			1	[9]
Q28.				
(a)	(i)	doesn't have valves		
		allow veins have valves	1	
		has a thicker wall or thicker layer of muscle		
		allow has a smaller lumen		
		ignore references to elastic (in walls)		
			1	
	(ii)	any two from:(artery has) more oxygen		
		(artery has) more glucose		

allow (artery has) more amino acids / fatty acids (artery has) less carbon dioxide

(artery has) less lactic acid ignore urea ignore reference to pressure accept converse for veins if veins is clearly stated

2

(b) any two from:

no rejection

allow no tissue matching required

abundant supply

low risk of infection allow named example ie HIV, CJD longer shelf life

> allow less space needed for storage ignore side effects

2

[6]